

# **International Journal of Research Publication and Reviews**

Journal homepage: www.ijrpr.com ISSN 2582-7421

# **Mucormycosis: Maiming Covid Affected Person in World**

# Anjali U. Kamble<sup>a\*</sup>, Khalid U. Shaikh<sup>a</sup>, Nandkishor B. Bawage<sup>b</sup>, Shyamlila B. Bawage<sup>c</sup>

- <sup>a\*</sup>B-Pharmacy Final Year Stdent, Latur College of Pharmacy, Hasegaon, India
- <sup>a,b</sup>Department of pharmaceutics.
- <sup>c</sup>Department of Pharmacognosy.

Latur College of Pharmacy Hasegaon, tq.Ausa, Dist.Latur, Maharashtra,India-413512

#### ABSTRACT

Mycosis as a result of fungi of the genus mucor usually involving the lungs and invading different tissues by metastatic lesions. Mucormycosis (every now and then referred to as zygomycosis) is a severe however rare fungal contamination due to a collection of molds called mucormycetes. These fungi stay throughout the surroundings, specially in soil and in decaying organic remember, inclusive of leaves, compost piles, or rotten wooden. Analysis is via biopsy and way of life; with medical imaging to assist determine the quantity of ailment. It can appear similar to aspergillosis. Remedy is generally with amphotericin b and surgical debridement preventive measures include sporting a face mask in dusty regions, fending off contact with water-broken homes, and protecting the skin from publicity to soil inclusive of when gardening or sure outdoor paintings. It tends to progress swiftly and is fatal in about half of sinus instances and almost all cases of the sizable type. We speak the disease, its modern management, diagnostics and potential new modalities of treatment.

Key phrases: Mucormycosis, Root cause, Mechanism, Complications, Treatment, Prevention.

# **Introduction:**

Mucormycosis is a form of fungal contamination. It's notably rare, but also very critical. Officially known as zygomycosis, this infection tends to occur most customarily if you have weakened immunity from an illness or fitness circumstance. It's crucial to get treatment. If left untreated, mucormycosis can be deadly

Mucormycosis, additionally called black fungus, is a critical fungal contamination; typically in humans with decreased capability to fight infections. Symptoms rely upon wherein within the body the contamination takes place. It most typically infects the nostril; sinuses, eye and brain ensuing in a runny nose, one sided facial swelling and pain, headache, fever, blurred vision, swollen and bulging eye, and tissue dying. Different styles of disease may also infect the lungs, belly and intestines, and skin.

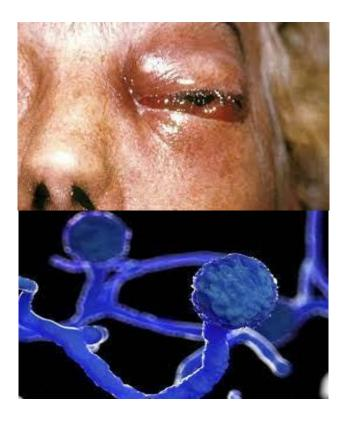
It is unfold via spores of molds of the order mucorales, most usually thru inhalation, infected meals, or contamination of open wounds. These fungi are common in soils, decomposing natural remember (including rotting fruit and veggies), and animal manure, however typically do no longer have an effect on human beings. It isn't transmitted between people. Danger factors include diabetes with constantly high blood sugar tiers or diabetic ketoacidosis, low white cells, cancer, organ transplant, iron overload, kidney problems, lengthy-time period steroids or immunosuppressant use, and to a lesser volume in HIV/aids.

Mucormycosis is normally uncommon, affecting fewer than 2 humans consistent with million human beings each year in Sanfrancisco, however is now ~80 times more commonplace in India. Humans of any age can be affected, together with premature babies. The primary known case of mucormycosis becomes possibly one defined by means of friedrichküchenmeister in 1855. The ailment has been mentioned in herbal screw ups; 2004 Indian Ocean tsunami and the 2011 Missouri tornado. In the course of the covid-19 pandemic 2020/21, an association between mucormycosis and covid-19 has been suggested. This affiliation is notion to narrate to reduced immune function all through the path of the infection and might also be related to glucocorticoid therapy for covid-19. A rise in instances changed into especially referred to in India.

#### What is mucormycosis

Mucormycosis is a completely uncommon infection. It's miles because of exposure to mucormold that's generally determined in soil, plants, manure, and decaying fruits and greens. "it's far ubiquitous and determined in soil and air or even inside the nose and mucus of wholesome people," says Dr. Nair.

It impacts the sinuses, the brain and the lungs and may be life-threatening in diabetic or significantly immunocompromised individuals, including cancer patients or people with HIV/aids.



#### **Records:**

The first case of mucormycosis was probably one described via friedrichoküchenmeister in 1855. Fürbringer first defined the disease within the lungs in 1876. In 1884, lichtheim set up the development of the ailment in rabbits and defined two species; mucorcorymbifera and mucorrhizopodiformis, later called lichtheimia and rhizopus, respectively. In 1943, its affiliation with poorly managed diabetes was suggested in three cases with intense sinus, mind and eye involvement.

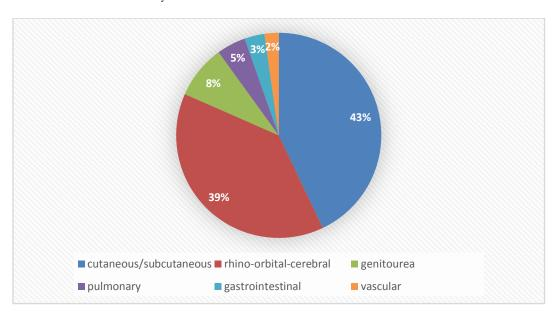
In 1953, saksenaeavasiformis, located to cause numerous instances, became remoted from Indian forest soil, and in 1979, p. C. Misra examined soil from an Indian mango orchard, from wherein they isolated apophysomyces, later found to be a chief purpose of mucormycosis. Numerous species of mucorales have for the reason that been described. Whilst cases had been suggested within the United States of America within the mid-1950s, the writer thought it to be a new disease resulting from the usage of antibiotics, act and steroids. Till the latter 1/2 of the 20th century, the best available remedy turned into potassium iodide. In a assessment of cases concerning the lungs identified in following bendy bronchoscopy between 1970 and 2000, survival turned into found to be higher in individuals who acquired combined surgical operation and scientific treatment, mostly with amphotericin b.

Arnold paltauf coined the term "mycosis mucorina" in 1885, after describing a case with systemic symptoms involving the sinus, mind and gastrointestinal tract, following which the term "mucormycosis" have become popular. "Mucormycosis" is regularly used interchangeably with "zygomycosis", a term made obsolete following adjustments in type of the dominion fungi. The former phylum zygomycota covered mucorales, entomophthorales, and others. Mucormycosis describes infections resulting from fungi of the order mucorales.

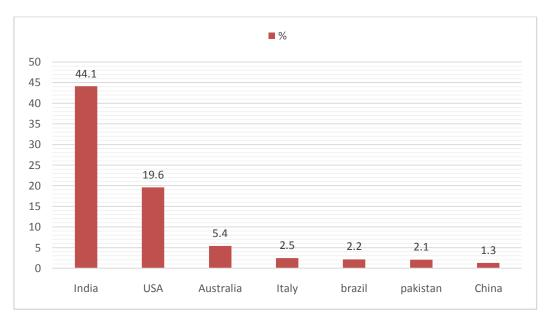
# Growing occurrence of mucormycosis in sufferers with covid-19: another assignment for India amidst the second one wave?

The second wave of covid-19 has affected India drastically, with the very best quantity of each day stated cases being slightly greater than zero-4 million on May 7, 2021, and has declined given that. Despite the fact that the range of recent pronounced cases has decreased, India nevertheless contributed to about forty five% of the new instances detected globally and nearly 34% of the deaths globally at some stage in the third week of May, 2021.1as India keeps to achieve balance over the existing state of affairs, another coming near near hazard has emerged as a task to India inside the form of coronavirus sickness-related mucormycosis. Mucormycosis, because of a set of moulds referred to as mucormycetes, is an extraordinary however probably fatal contamination if inadequately treated. Regularly referred to as the so-called black fungus, the prevalence of mucormycosis has risen extra rapidly at some stage in the second wave compared with the primary wave of covid-19 in India, with at least 14872 cases as of May additionally 28, 2021. The kingdom of Gujarat by my self-contributed to the best number of cases, with at the least 3726 cases of mucormycosis in patients with lively and recovered covid-19, accompanied via the country of Maharashtra. For the reason that conversation from the health minister of Maharashtra on May additionally 19, 2021, there were 90 deaths attributable to mucormycosis. Other states together with Rajasthan, Andhra pradesh, Karnataka, Haryana, Madhya pradesh, Uttarakhand, and Delhi have additionally proven a consistent upward thrust inside the quantity of mucormycosis cases and deaths related to it; with multiple states already having declared it as a pandemic and a notifiable sickness to the country wide fitness

authorities.2 the Indian council of scientific research released recommendations for the screening, prognosis, and control of mucormycosis in sufferers with covid-19.3 the maximum not unusual reasons attributed to the rise of mucormycosis in covid-19 patients are out of control diabetes, the excessive use of corticosteroids for immunosuppression, and lengthy-time period remains inside the intensive care unit. Even though no reputable figures about mucormycosis in covid-19 cases were launched by means of the union health ministry all through the first wave of covid-19, India contributed to about seventy one% of the worldwide instances of mucormycosis in patients with covid-19 primarily based on posted literature from December, 2019, to the start of April, 2021.4various states have speedy undertaken measures to check manipulate over the state of affairs through setting up special mission forces, issuing tips, arranging separate wards in hospitals for the management of mucormycosis instances, and shopping the medication required for treatment. Approximately zero•1 million vials of amphotericin b, the drug used in the scientific management of mucormycosis, have already been dispensed to the states from may also 1, to might also 14, 2021, with the aid of the union ministry of fitness. The shortage of amphotericin b has been observed in a couple of states and measures are being undertaken for the procurement and most reliable allocation of the drug with the aid of ramping up domestic manufacturing; in addition to this, unique methods of importing the drug are currently being explored through the union ministry of health. The ministry additionally needs to step as much as monitor and examine the scenario; to disseminate information, schooling, and communication materials for most of the people; and to undertake crucial measures for preventing a further upward thrust within the number of mucormycosis instances in sufferers with covid-19 and mortality.



Percentage of patient with different types of mucormycosis



Percentage of mucormycosis in different countries

# Type:

Commonly, mucormycosis is assessed into five essential types according to the a part of the frame affected a 6th type has been defined as mucormycosis of the kidney, or miscellaneous, that is mucormycosis at other sites, even though much less generally affected.

- •sinuses and mind (rhino cerebral); most common in humans with poorly managed diabetes and in people who have had a kidney transplant
- •lungs (pulmonary); the most common type of mucormycosis in people with cancer and in humans who have had an organ transplant or a stem mobile transplant
- •belly and intestine (gastrointestinal); extra common among younger premature and low delivery weight toddlers, who have had antibiotics, surgical operation, or medications that lower the frame's ability to fight infection.
- •skin (cutaneous); after a burn, or other pores and skin damage, in humans with leukaemia, poorly managed diabetes, graft-as opposed to-host disease, HIV and intravenous drug use.
- •significant (disseminated); while the infection spreads to other organs via the blood.

# Why is it going on in covid 19 patients?

Mucormycosis can occur any time after covid-19 infection, both all through the clinic live or several days to a couple of weeks after discharge.

"The covid-19 causes beneficial alteration within the internal milieu of the host for the fungus and the scientific treatment given, unwittingly also abets fungal boom. Covid-19 damages the airway mucosa and blood vessels. It additionally causes an increase inside the serum iron which may be very critical for the fungus to grow. Medicinal drugs like steroids increase blood sugar. Wide-spectrum antibiotics not most effective wipe out the potentially pathogenic microorganism but also the protecting commensals. Antifungals like voriconazole inhibit aspergillosis however mucor stays unscathed and flourishes due to lack of competition. Long-term air flow reduces immunity and there are

Speculations of the fungus being transmitted through the humidifier water being given along with oxygen

#### Motive of mucormycosis:

Mucormycosis is a fungal contamination caused by fungi inside the order mucorales. In maximum cases its miles due to an invasion of the genera rhizopus and mucor, common place molds. Most fatal infections are as a result of rhizopusoryzae. [16] it's miles much less possibly due to lichtheimia, and seldom because of apophysomyces. Others include cunninghamella, mortierella, and saksenaea.

The fungal spores are in the environment, may be observed on for instance moldy bread and fruit and are breathed in regularly, but motive disorder most effective in a few humans. Addition to being breathed in to be deposited in the nose, sinuses and lungs, the spores also can input the pores and skin through blood or immediately via a reduce or open wound, or grow in the intestine if eaten. As soon as deposited, the fungus grows branch-like filaments which invade blood vessels, inflicting clots to shape and surrounding tissues to die. Other pronounced reasons include infected wound dressings. Mucormycosis has been pronounced following the usage of elastoplast and the use of tongue depressors for holding in region intravenous cathetersoutbreaks have additionally been connected to hospital bed sheets, bad-strain rooms, water leaks, negative air flow, infected medical equipment, and constructing works.



Mucormycosis is as a result of exposure to mucormyetemolds. Those organisms occur in:

- Leaves
- Piles of compost
- Soil
- Rotting timber

You could contract mucormycosis by using inhaling affected mildew spores in the air. This is referred to as a sinus (pulmonary) exposure. In turn, you could expand the infection for you're:

• Significant frightened machine (Rarer)

- Eyes
- Face
- Lungs
- Sinuses

The fungus can also infect your skin through a cut or burn (cutaneous publicity). In such cases, the wound or burn finally ends up becoming the vicinity of infection. At the same time as those styles of molds can certainly occur within the surroundings, not all and sundry uncovered will get the fungal infection. You will be at an extended hazard of contracting this sort of contamination if you have a weakened immune machine. Conditions which can growth your hazard consist of:

- Burns
- Cuts and scrapes
- Most cancers
- · Current organ transplant
- HIV or aids
- Diabetes (specifically if it's not being handled nicely)
- Surgical treatment

The fitness specialists suspect the overuse of drugs is a capability contributing thing for black fungus contamination.

In-silico studies have shown solid interaction between red area of spike protein (c480-488,) with that of GRP seventy eight predictingits position in endocytosis. It is to be noted that mm additionally have the identical port of access i.e.GRP78 into the nasal and paranasal sinusmucosa via its coat protein coth3. Formulated for over expression of GRP78 one due to high glucose and iron content determined throughout DKA and second dexamethasone caused grp78 expression and as a consequence may facilitate the invasion of mm into goal cells for in addition proliferation.

## What are the symptoms of mucormycosis?

Those consist of pain and redness round eyes and/or nostril, fever, headache, coughing, shortness of breath, bloody vomits, and changed intellectual popularity. Caution symptoms can encompass toothache, loosening of enamel, blurred or double vision with pain.

Mucormycosis gives itself as either a respiration or a pores and skin infection. Signs of a related sinus or respiration infection may additionally encompass:

- Cough
- Fever
- Headache
- Nasal congestion
- Sinus ache

With a pores and skin infection, mucormycosis can develop within any a part of your body. It can to begin with arise at the site of skin trauma, but it could fast unfold to any other location. Be in search of symptoms along with:

- Blackened pores and skin tissue
- Blisters
- Fever
- Redness
- SwellingTenderness
- Ulcers

# Threat elements related to mucormycosis:

## Mechanism of mucormycosis:

Most people are regularly uncovered to mucorales with out growing the disorder. Mucormycosis is typically unfold via breathing in, consuming food infected through, or getting spores of molds of the mucorales kind in an open wound. It isn't transmitted among human beings.

The suitable mechanism by way of which diabetics emerge as susceptible is uncertain. In vivo, a high sugar on my own does not allow the increase of the fungus, however acidosis on my own does. People with excessive sugars often have higher iron degrees, additionally recognised to be a danger element for growing mucormycosisin people on deferoxamine, the iron eliminated is captured by using siderophores on rhizopus species, which uses the iron to develop.

# how is mucormycosis diagnosed?

It depends at the location of the suspected infection. A sample of fluid from your respiration system can be accumulated for trying out within the lab; otherwise a tissue biopsy or a ct test of your lungs, sinuses and so on can be carried out.

Human beings who have mucormycosis frequently don't realize they have got it. You could get diagnosed with the situation upon going to the health practitioner for a lung, sinus, or pores and skin infection. You need to see your doctor for any form of suspected infection. Mucormycosis is diagnosed via looking at a tissue sample inside the lab. Your physician may additionally acquire a pattern of phlegm or nasal discharge when you have a suspected sinus contamination. Inside the case of a pores and skin contamination, your health practitioner may additionally easy the wounded location in query

#### What are complications of mucormycosis?

The complications of mucormycosis are serious and are related to the body vicinity to begin with inflamed but also can arise in other body areas due to the fact the fungi regularly unfold to the organs or tissues that physically touch or are near the at the beginning infected vicinity.

Similarly, because surgical debridement is nearly uniformly wished, a few everyday tissue can be destroyed due to the fact the health care provider must remove all tissue that is lifeless or dying.

Alas, which means the health care professional may also ought to cast off some regular tissue to insure all the fungi are removed.

An instance is infection of the eye orbit; regularly the whole eye should be removed.

Therefore, severe headaches may also arise, along with

Blindness,

Meningitis, Brain abscesses, Osteomyelitis, Pulmonary haemorrhage's, Gastrointestinal haemorrhages',

Cavitary lesions in organs and in the end secondary bacterial infections, sepsis, and demise.

# Is it possible to prevent mucormycosis?

Keeping off predicted screw ups (hurricanes) and taking safety measures if feasible (attending to safe shelters if warning of a tsunami, twister, or earthquake) are likely the high-quality approaches to avoid mucormycosis.

Patients with debilitating disease can growth their chance of avoiding the contamination through accurate manipulate (treatment) of their fitness hassle with diabetes as the conventional instance.

A few clinicians suggest that if a patient is exposed to instances which are favorable for mu cormycosis to increase, if they are taking prednisone (deltasone, orasone, prednicen-m, liquid pred) or deferoxamine (desferal), they have to give up these medications (consult your doctor or emergency middle if possible before modifying medications).

Eventually, if a person thinks they will have mucormycosis, they should seek advice from their doctor or an emergency center straight away. There may be no vaccine to be had for mucormycosis.

Sufferers might also need extra surgeries and generally want antifungal therapy for an prolonged term (weeks to months) depending at the severity of the disease. Session with an infectious-disease professional is suggested.

## How can we manipulate the storm?

As mucormycosis is a devastating sickness, certain robust measures are without delay required

- a) Proper glycaemia manipulate at some stage in management ofcovid-19,
- b) Judicious use of steroid at zero.1mg/kg/day dexamethasone for five-10 days most effective in sufferers with oxygen desaturation, and absolute no steroid in sufferers with ordinary oxygen saturation on room air
- c) Use of mask with the aid of prone population to lessen exposure to mucorales even at home and avoidance of creation sites,
- D) as majority of the patients take place the sickness after discharge from covid-19 facility [2], patients can be cautioned to are trying to find immediately clinical attention on development of early symptoms and signs and symptoms of the disorder,
- E) submit-covid health center ought to have ENT health care professional and ophthalmologist to select up the sickness early
- F) Training of healthcare workers at the diagnosis and control of mucormycosis.

## How is mucormycosis handled?

Mucormycosis needs to be dealt with prescription antifungal medicine. In a few instances, it may require surgical treatment; it may lead to eventual lack of the higher jaw and sometimes even an eye.

Treatments for mucormycosis need to be speedy and aggressive. The need for pace is due to the fact by the point even the presumptive diagnosis is made, frequently the affected person has suffered enormous tissue damage that can't be reversed.

Most sufferers will require both surgical and medical treatments.

Maximum infectious-sickness professionals say that without aggressive surgical debridement of the inflamed location, the patient is probably to die. Medicinal drugs play an essential position. Two essential desires are sought at the same time: antifungal medications to slow or halt fungal unfold and medicines to treat any debilitating underlying diseases.

Amphotericin b (to begin with intravenous) is the standard drug of desire for antifungal remedy.

Similarly, Posaconazole or isavuconazole might also treat mucormycosis.

Patients with underlying illnesses like diabetes need their diabetes optimally managed.

Patients normally on steroids or undergoing remedy with deferoxamine (desferal; used to do away with excess iron within the frame) are in all likelihood to have those medications stopped due to the fact they could increase the survival of fungi inside the body.

#### Life after surgical treatment for mucormycosis

Mucormycosis can result in lack of the higher jaw and now and again even the eye. "Sufferers would want to return to terms with lack of feature due to a lacking jaw — issue with chewing, swallowing, facial aesthetics and loss of vanity, doctors say. Be it the attention or upper jaw, those can be changed with appropriate artificial substitutes or prostheses. Whilst prosthetic alternative of the missing facial structures can start as soon as the patient stabilises after surgical operation, medical doctors it's miles crucial to reassure him about the supply of such interventions in place of leaving him to panic with the unexpected unforceseen loss, augmenting a publish-covid strain ailment that's already a reality," said Dr.B. Srinivasan, a maxillofacial prosthodontist. "Prosthetic reconstruction can be effected after surgical treatment, but intervening time answers have to be planned even be fore surgical operation of the jaws for higher long-time period results. Prosthetic reconstruction can make sure that the treatment isn't always greater dreadful than the disease itself," he stated.

# **Conclusion:**

The superiority of mucormycosis appears to be growing among covid-19 patients which may be associated with extended use of steroids, the feasible immunocompromised country imposed through sars-cov-2, or co-current conditions such as diabetes mellitus.

#### Reference:

- 1) <a href="https://www.medicinenet.com/staph\_infection\_pictures\_slideshow/article.htm">https://www.medicinenet.com/staph\_infection\_pictures\_slideshow/article.htm</a>
- 2) https://www.healthline.com/health/mucormycosis
- 3) https://indianexpress.com/article/explained/mucormycosis-in-covid-patients-fungal-infections-7308721/
- 4) <u>https://www.cdc.gov/fungal/diseases/mucormycosis/index.html</u>
- 5) <u>https://en.wikipedia.org/wiki/Mucormycosis</u>
- 6) https://books.google.co.in/books?id=OLpEDwAAQBAJ&pg=PA554&redir\_esc=y#v=onepage&q&f=false
- 7) McDonald, Philip J. "Mucormycosis (Zygomycosis) Differential Diagnoses". Emedicine.medscape.com. Retrieved May 25, 2021.
- 8) Ravani, Swati A; Agrawal, Garima A; Leuva, Parth A; Modi, Palak H; Amin, Krisha D Author Information Indian Journal of Ophthalmology: June 2021 Volume 69 Issue 6 p 1563-1568 doi: 10.4103/ijo.IJO\_310\_21
- 9) WHO. COVID-19 Weekly Epidemiological Update. May 25, 2021. <a href="https://www.who.int/docs/default-source/coronaviruse/situation">https://www.who.int/docs/default-source/coronaviruse/situation</a> reports/20210525\_weekly\_epi\_update\_41.pdf?sfvrsn=d602902c\_6&download=true (accessed May 28, 2021).
- 10) Singh P. Black fungus: here is a list of states with highest number of mucormycosis cases. Hindustan Times. May 21, 2021. https://www.hindustantimes.com/india-news/black-fungus-states-with-highest-number-of-mucormycosis-cases-101621559394002.html (accessed May 28, 2021).
- 11) Indian Council of Medical Research. Evidence based advisory in the time of COVID-19 (screening, diagnosis & management of (mucormycosis). May 9, 2021. https://www.icmr.gov.in/pdf/covid/techdoc/Mucormycosis\_ADVISORY\_FROM\_ICMR\_In\_COVID19\_time.pdf (accessed on May 28, 2021)
- 12) John TM, Jacob CN, Kontoyiannis DP. When uncontrolled diabetes mellitus and severe COVID-19 converge: the perfect storm for mucormycosis. J Fungi 2021; 7: 298.
- 13) S. Mehta, A. Pandey, Rhino-orbital mucormycosis associated with COVID-19, 2020, Cure us 12 (9) (2020), e10726.
- 14) Graham MS, Sudre CH, May A. Changes in symptomatology, reinfection, and transmissibility associated with the SARS-CoV-2 variant B.1.1.7: an ecological study. Lancet Public Health 2021; 6:e335–45.
- 15) Elfiky AA, Ibrahim IM, Elgohary AE. Host-cell recognition through GRP78 is enhanced in the new variants of SARS-CoV-2; in silico perspective. Res Sq. 2021(Preprint submission). doi:10.21203/rs.3.rs-189975/v1.
- 16) Elfiky AA, Ibrahim IM. Host-cell recognition through GRP78 is enhanced in the new UK variant of SARS-CoV-2, in silico. Letter to the Editor. J Infect2021; 82:186–230. doi:10.1016/j.jinf.2021.01.015
- 17) Patel A, Agarwal R, Rudramurthy SM, et al. Multicenter epidemiologic study of Coronavirus disease–associated mucormycosis, India. Emerg Infect Dis 2021;27(9). https://doi.org/10.3201/eid2709.210934.
- 18) John TM, Jacob CN, Kontoyiannis DP. When uncontrolled diabetes mellitus and severe COVID-19 converge: the perfect storm for mucormycosis. J Fungi 2021;7:298.https://doi.org/10.3390/jof7040298.