

International Journal of Research Publication and Reviews

Journal homepage: www.ijrpr.com ISSN 2582-7421

Fall Detection System: A Wearable Sensor Device

*Avva Bhavitha Sriya^a, Arshee Anjum^b, Dr.Niranjan K R

^{*a} <u>bhavithasriya.lbi20@bmsce.ac.in</u>, M..Tech Student, Bio-medical Signal Processing and Instrumentation, BMS College of Engineering (affiliated to VTU), Benagaluru, Karnataka 560019, India.

^b <u>arsheeanjum@bmsce.ac.in,</u> M..Tech Student,Bio-medical Signal Processing and Instrumentation, BMS College of Engineering (affiliated to VTU), Benagaluru, Karnataka 560019, India.

^c <u>niranjankr.ml@bmsce.ac.in</u>, Assisstant Professor, Department of Medical Electronics, BMS College of Engineering (affiliated to VTU), Benagaluru, Karnataka 560019, India.

ABSTRACT

A fall shows significant damage to the body especially for people 65 and older, who are more prone to injury due to weight loss and this can lead to death. With the rapid increase in population it is necessary to build a fall detector as reliable and timely monitoring is essential to reduce the negative effects of a sudden fall.

This paper provides literature research on the nervous system of the elderly and is a wearable tool. This device is worn on the wrist of a patient who monitors body movements and detects falls from normal activities with an algorithm, and sends a request for help to caregivers and a physician. In some lands, studies have shown that the risk of death from failure is greater than that of men. So the consequences of this fall often lead to tragic circumstances or even death. A fall is a major source of damage or injury due to the high impact. And according to the WHO, about 700k fatal crashes occur each year in the world, most of them over 65 years of age. Gender plays a vital role according to the WHO.

Keywords: Fall detector, Accelerometer, Bolt IoT, Wearable sensor device, Elderly people.

Introduction

Falls always lead to serious injuries or damage to the body due to decline in their physical fitness. Fall is the main source of damage or injury due to the high impact. Also according to the WHO, around 700k fatal falls occur each year in the world, most of them are above 65 years of age. Gender also plays an important role according to the WHO.

In some countries, studies have shown that the risk of death from failing is much higher in men than women. Thus consequences of these falls often lead to serious conditions or even death. MEMS sensors have made the design and implementation much easier and also mobile computing makes health monitoring much easier to perform. Location based service makes it more easy to locate the elderly in health monitoring.

Several methods have been proposed by many researchers using machine learning, support vector machines (SVM), artificial neural networks and deep learning.

In this paper, we have proposed a wearable fall detector device which is worn on the wrist. This device consists of an accelerometer ADXL345 which measures the static acceleration of gravity, bolt IoT which consists of a Wi-Fi chip to connect the sensors to the internet.

Bolt IOT device is connected to a bolt IOT mobile application which can be logged through mobile, which tracks the patient's movements and alerts the caretakers and doctors if any help is needed.


Materials


The components utilized to design a fall detector are accelerometer ADXL345, Bolt IoT device, Bolt IoT platform. The accelerometer is the sensor to analyze the condition of the patient i.e., is the person sitting, standing, walking and fallen. The aim of this prototype is to all the conduct of a person in all the three directions i.e., x-, y- and z-directions. This measures the static acceleration of gravity. This is a digital accelerometer which has inbuilt ADC converter.



Fig. 1 ADXL345 accelerometer

The Bolt IoT device is a Wi-Fi Module with ESP8266-12E. Its operating voltage is 3.3V. Power supply to the device is 5V/1A via Micro USB port or 5V and GND pins. The device connects to Wi-Fi when it is switched ON. The module works on the Wi-Fi. The communication through UART protocol



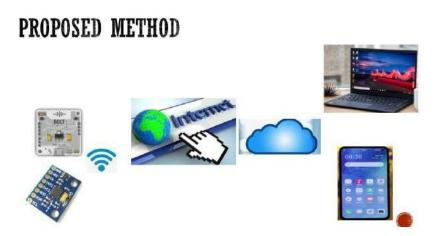




can be utilized for further analysis of the data. The GPIO is another mode of the device to visualize the data in the Bolt IoT platform. The weight of the components, both ADXL345 and Bolt IoT is 6.5gms.

ProposedMethodology

The data is acquired from the ADXL345 accelerometer and the data is transferred to the cloud through the Bolt Wi-Fi module. The data from the cloud is analyzed and if the person has fallen then the notification is sent to the mobile. The Bolt module is connected to the Wi-Fi and the data from the bolt IoT device is registered in the Bolt IoT platform and then the product named fall detector is created in the products and the hardware is configured as the GPIO with analog output. The device is then registered in the mobile Bolt IoT App. Then it is connected to wifi in the mobile app.



Through the Wi-Fi the bolt IoT is connected to the internet and through the cloud the alert messages are sent to the mobile.

• The first step is to register to the bolt iotplatform.

•



PASSWO	DRD	8
		GO
	OR	
	G Sign In	

Fig. 4 Registering in the Bolt IoT platform

• The second step is to register the bolt device in the platform and then connect to theWi-Fi.

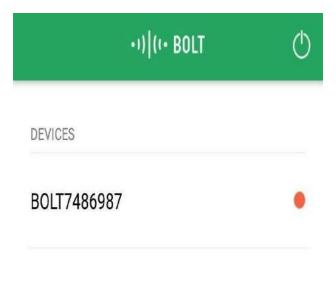


Fig. 5 Registering the bolt IoT Device in the platform

• The red light indicates that the device is offline and if it turns to green then the device is online. After registering the device, the product has to be created and configured.

-010-	Devices					TARE	NTOUR		4 I
Devices	Handwere Module							ADD NEW DEVICE	
Products									
		ID: BOLT7486987 街	STATUS	PRODUCT	ACTION				
		BOLT7486987	• OFFLINE	Fall_detector	₩.	çò	P	:	
() Assets									
Tie An									
Doca									
Faalum									
Feature									
() Lupunde									
Upprade								0	Help

Fig. 6 Product creation and configuration

• Configuration should be done as both hardware and software. The software used for the configuration isjavascript.

•

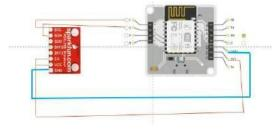


Fig. 5 Hardware Circuit



Fig. 8 HardwareConfiguration

Filename	Extension			Note : Variab	le name can only contain lowercase	
fal_detection		j	v	 alphanumeric characters and underscore and show start with an alphabet. 		
1 setMartilitary(souje-chart); 2 setMartTitle ('nor from title); 3 setMartTitle ('nor from); 4 setMartE(folia: Hore, son'); 5 platMartE(tim_state , son');				Pin	Vanable Name	
				AO Anaiog	əcn	

Fig. 6 SoftwareConfiguration

• The next step is to create alerts to send notifications to the mobile and link the alerts with the device.

-1)]((-	Alerts					BHAVITH	A SRIVA	avva i
Devices		0				×	S	前
	Sit	0						
Products	Walk	0						
Alerts	+ Add new aler	rt	BOLT7486987	PRODUCT Fall_detector	ACTIONS			
Assets								
6								
			Fig. 10) Creating				

Results and Discussion

The data from the accelerometer can be visualized by clicking on the device in the bolt IoT app in mobile and on the actions in the computer after login through the registered e-mail in the website. The acceleration increasing on the left side indicates that the person is standing and the constant acceleration indicates that person is standing without moving and the decreasing acceleration indicates that the person is sisting.



Fig. 7 Acceleration monitored through the device.

The status of person is analyzed and the status is sent to the mobile. The messages are sent to the mobile

💷 2m 🔨

A0 value of BOLT7486987 is 276. Trigger set for > 60.0. Person is walking - Bolt IoT

- 2m 🗸

A0 value of BOLT7486987 is 276. Trigger set for > ...

Bolt

A0 value of BOLT7486987 is 74. Trigger set for > 6..

🕬 33m 🗸

A0 value of BOLT7486987 is 75. Trigger set for > 4..

Fig. 8 Messages to mobile

The cost of the components is about Rs.2750/-.

Table 1 – Cost of the components

Component	Cost				
ADXL345	250				
Bolt IoT	2500				
Total Cost	2750				

Conclusion

The advantages of this method are light weight, low cost and low complexity of the circuit as there are less number of components and circuit connection is also easy. The disadvantages of this model are any other programming language other JavaScript and html makes the model complex and costly. The model takes 5 minutes to transfer the data from the accelerometer to the computer. Even though there are disadvantages, the model is very useful to analyze the condition of the elder patients and heart patients where there is necessity for quick treatment. The research can be extended by incorporating RFID technology to the model and thus further research can be carried.

Acknowledgements

We thank our professor Dr. Niranjan K R for guiding us throughout the project.

REFERENCES

- 1. Meng, Yan, Kerry Johnson, Brian Simms, and Matthew Conforth. "A generic architecture of modular
- embeddedsystemforminiaturemobilerobots."In2008IEEE/RSJInternationalConferenceonIntelligent Robots and Systems, pp. 3725-3730. IEEE,2008.
 Sousa, Leonel, M. Piedade, J. Germano, T. Almeida, P. Lopes, F. Cardoso, and P. Freitas. "Generic architecture designed for biomedical embedded systems." In Embedded System Design: Topics, Techniques and Trends, pp. 353-362. Springer, Boston, MA,2007.
- 3. Chaudhuri, Shomir, Hilaire Thompson, and George Demiris. "Fall detection devices and their use with older adults: a systematic review." Journal of geriatric physical therapy (2001) 37, no. 4 (2014):178.
- 4. Arduino, U. N. O. "A fall detection system based on Arduino, Windows and Azure@MIT."
- Santos, GutoLeoni, Patricia TakakoEndo, KayoHenriquedeCarvalhoMonteiro, ElissondaSilvaRocha, Ivanovitch Silva, and Theo Lynn. "Accelerometerbased human fall detection using convolutional neural networks." Sensors 19, no. 7 (2019):1644.
- 6. Li, Yanjun, Gan Chen, Yueyun Shen, Yihua Zhu, and Zhen Cheng. "Accelerometer-based fall detection sensor system for the elderly." In 2012 IEEE 2nd International Conference on Cloud Computing and Intelligence Systems, vol. 3, pp. 1216-1220. IEEE, 2012.
- Wang, Xueyi, Joshua Ellul, and George Azzopardi. "Elderly fall detection systems: A literature survey." *Frontiers in Robotics and AI* 7 (2020):71.
 Wu, Falin, Hengyang Zhao, Yan Zhao, and Haibo Zhong. "Development of a wearable-sensor-basedfall detection system." *International journal of telemedicine and applications* 2015(2015).
- Dai, Jiangpeng, Xiaole Bai, Zhimin Yang, Zhaohui Shen, and Dong Xuan. "PerFallD: A pervasive fall detection system using mobile phones." In 2010 8th IEEE International Conference on Pervasive Computing and Communications Workshops (PERCOM Workshops), pp. 292-297. IEEE, 2010.

- 10. Abbate, Stefano, Marco Avvenuti, Francesco Bonatesta, Guglielmo Cola, Paolo Corsini, and Alessio Vecchio. "A smartphone-based fall detection
- system." *Pervasive and Mobile Computing* 8, no. 6 (2012): 883-899. Wang, Jin, Zhongqi Zhang, Bin Li, Sungyoung Lee, and R. Simon Sherratt. "An enhanced fall detection system for elderly person monitoring using consumer home networks." *IEEE transactions on consumer electronics* 60, no. 1 (2014): 23-29. 11.
- 12. Wang, Hao, Daqing Zhang, Yasha Wang, Junyi Ma, Yuxiang Wang, and Shengjie Li. "RT-Fall: A real- time and contactless fall detection system with commodity WiFi devices." IEEE Transactions on Mobile Computing 16, no. 2 (2016): 511-526.